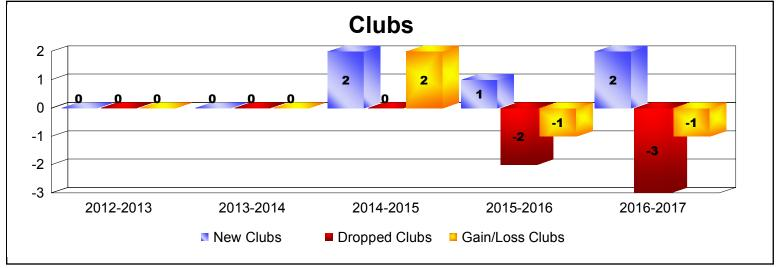
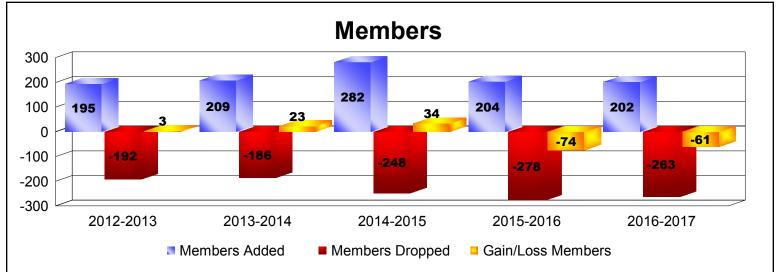
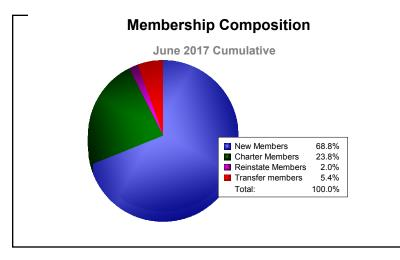
District C 2

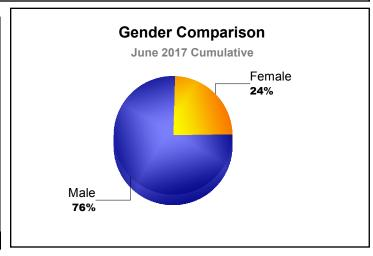
As of June 2017 Cumulative

Year	New Clubs	Dropped Clubs	Gain/ Loss Clubs	New Members	Charter Members	Reinstate Members	Transfer Members	Total Member Added	Total Members Dropped	Gain/ Loss Members
2012-2013	0	0	0	175	4	7	9	195	-192	3
2013-2014	0	0	0	181	1	3	24	209	-186	23
2014-2015	2	0	2	197	57	11	17	282	-248	34
2015-2016	1	-2	-1	159	18	5	22	204	-278	-74
2016-2017	2	-3	-1	139	48	4	11	202	-263	-61
Average	1	-1	0	170	26	6	17	218	-233	-15









MBR0065 Page 1 of 1 7/21/2017 12:51:44PM